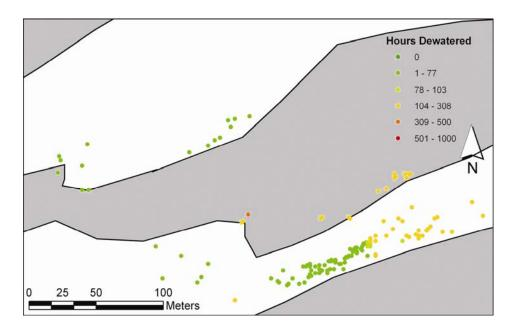
## Appendix D

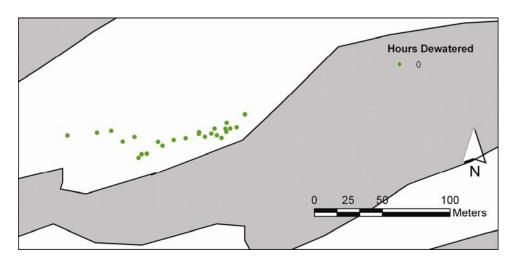
## Ives Area Redd Dewatering

## Appendix D

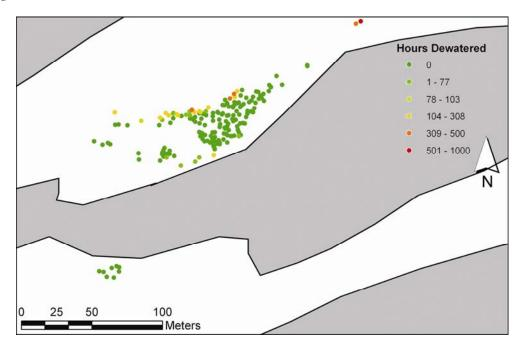
## Ives Area Redd Dewatering



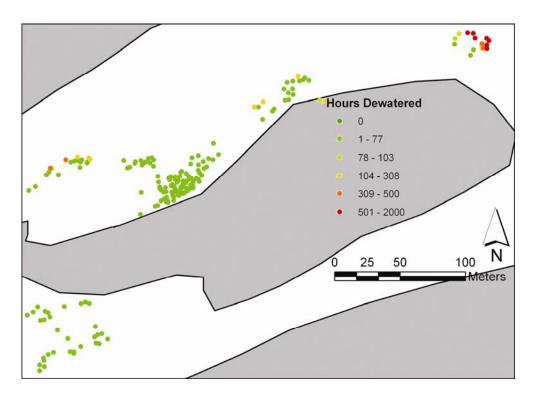
**Figure D.1**. Estimated hours of dewatering to chum salmon sac fry in incubation year 2007 using the spawning year 2006 redd distribution.



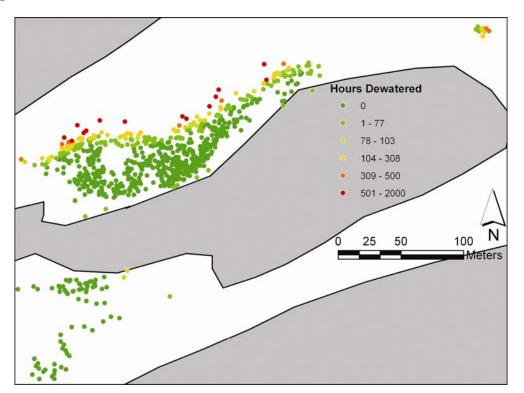
**Figure D.2**. Estimated hours of dewatering to chum salmon sac fry in incubation year 2006 using the spawning year 2005 redd distribution.



**Figure D.3**. Estimated hours of dewatering to chum salmon sac fry in incubation year 2005 using the spawning year 2004 redd distribution.



**Figure D.4**. Estimated hours of dewatering to chum salmon sac fry in incubation year 2004 using the spawning year 2003 redd distribution.



**Figure D.5**. Estimated hours of dewatering to chum salmon sac fry in incubation year 2003 using the spawning year 2002 redd distribution.